

Subband Adaptive Filter in Signal Processing Application

Syed Raheem¹; Dr. Subhashish Bose²

¹Research Scholar, Dept. of Electronics and Communication Engineering, Sri Satya Sai University of Technology & Medical Sciences, Sehore, Bhopal-Indore Road, Madhya Pradesh, India.

²Research Guide, Dept. of Electronics and Communication Engineering, Sri Satya Sai University of Technology & Medical Sciences, Sehore, Bhopal-Indore Road, Madhya Pradesh, India.

Abstract

Owing to the powerful digital signal processors and the improvement of advanced edge adaptive algorithms there are an extraordinary number of various applications in which adaptive filters are utilized. Subband adaptive filtering algorithms can build the assembly pace of framework ID undertakings when the info signal is hued. The adaptive filter can filter the dubious noise signal, track the difference in the signal, and consistently change the boundaries to accomplish the ideal filtering impact. Another standardized subband adaptive filtering algorithm has been proposed, whose primary benefit is the lower computational intricacy when contrasted with best in class subband approaches, while keeping up comparable union execution. A connection between the adaptive subband coefficients and the ideal full band move work is determined, and the algorithm is demonstrated to create an asymptotically unprejudiced arrangement. The proficiency of the adaptive filters basically relies upon the plan procedure utilized and the algorithm of variation. The adaptive filters can be analogical plans, digital or blended which show their benefits and inconveniences, for instance, the analogical filters are low power consuming and fast response, however they address balance issues, which influence the activity of the variation algorithm.

Key-words: Adaptive Filter, Subband, Adaptive Algorithms, Normalized Subband Adaptive Filtering Algorithm.

1. Introduction

Adaptive filters have been widely used in signal processing applications such as acoustic noise removal, reverberation, channel balance, system identification, line improvement etc. They are unusual in the non-adaptive Viennese filter. Change the coefficients as suggested by the changing measurable state of the Info signal with the adaptive filters. At the end of the day, they track the variations of info signals that regular digital filters cannot, on the basis that they have fixed

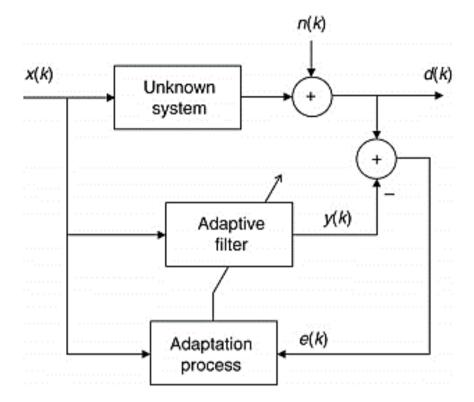
coefficients. In adaptive filters, the signal is finalised by changing the filter coefficients when information is entered in the filters. These filters integrate a method that allows the coefficients to be changed with the changing view of the info signal. Advancement of proficient algorithms will consistently be significant. Notwithstanding the way that processors are getting quicker constantly, an ever increasing number of algorithms are needed to build up the high level applications clients request today. A wasteful algorithm, paying little mind to the speed of the processor, will set aside a generally long effort to execute and utilize too much processor cycles, memory, or force. DSP designers ought to consistently play out an examination of framework algorithms to appraise the time the framework will take to finish its errand; they ought to likewise discover and kill inefficient code. Distinguishing wasteful algorithms permits the originator to improve generally speaking framework plan. DSP algorithm investigation begins with significant level algorithm execution examination and continues through various progressively more point by point assessment steps to decide the run time execution of an application.

1.1. Adaptive Signal Processing

In practise, most systems are inherently temporary and/or non-linear. The signals connected with such frames often have various characteristics. Adaptive signal processing is part of the factual signal processing which addresses the tough problem of evaluating and monitoring time frames. As adaptive signal processing applies to temporal frames or possibly nonlinear ones, it is employed in a wide variety of common sense fields, such as signal communication, radar and sonar signals, biomedical design and theatre setup. The dark system is often displayed as a period of changing direct system, or sometimes as a limited nonlinear framework for the assessment and following undertaking, for example the Volterra filter. This system demonstration works with earlier system attribute information. The dark and maybe varied signal measurements linked with the system evaluation are an important aim of adaptive signal processing.

The adaptive filter is a basic component in the construction of an adaptive signal processing system. The goal of an adaptive filter is to integrate an obscure system using derived system and signal knowledge from system input perceptions and output signals. The job of learning an unknown system is important in many signal processing challenges and is employed in many masks for adaptive filters. These models illustrate effectively the fundamental components of adaptive filters.





Either (1) an extreme instance of adaptive system identification or (2) the adaptive system distinguishing proof as a procedure for dealing with another signal processing problem is the most adaptive filtering problem. In this way, the adaptive system identification provides the basis for a wide range of applications for adaptive signal processing. This is progressively inappropriate for applications. While the adaptive filters process the output of the adaptive filter, each example of information comes in, as no large deferment of the filter output is provided. In non-adaptive filters, the following explanation requires a large memory measurement. This results in the direct determination of the essential time intervals, depending on the large measurement of signal samples.

1.2. Digital Signal Processing Systems

DSPs are often used in applications that govern a form of uninterrupted wonders, similar to speech, radio recurrence or engine flow. DSPs are digital systems like various microchips, performing discrete information algorithms. Discrete information means that the DSP should take on a tested (or estimated) picture of the true wonder and not the true article. Whether the tested estimate addresses the first depends satisfactorily on how the example has been obtained. Simple signals are transferred via an interaction termed testing to digital signals. Testing is the way to take a simple

signal and turn it into separate numbers. The inspection recurrence (or sample rate) is how often the signal is examined every second. This is significant because it restricts the most notable repetition possible in a signal. Any signal that is more remarkable than a large part of the inspection rate will collapse to less recurrence, which is not exactly a large part of the examining rate. The reverse is known as the sample period of the inspection recurrence. The inspection period is the time measurement between the examples of the basic signal. This adjustment is completed with equipment that best estimates the voltage level and converts it to the next digital level to be addressed by the PC. The data deficit during the transformation is referred to as quantization.

The initial phase of a signal processing system involves transferring data from this present world into the system. This transforms a simple signal into a digital representation for system processing. The simple signal passes via a device known as an analogue to digital (A/D or ADC) converter. The ADC modifies the simple signal into a digital structure by sometimes inspecting or estimating the signal and calculating the digital code. The digital structure of the signal tends to manage the DSP. The contribution to the analogue to digital converter (ADC) includes a voltage that continually changes after a while. Models are waveforms that address human voice or typical TV camera signals. The output of ADC has certain levels or states. The number of states is frequently two; i.e., the return is usually chosen for favourable duplication. The most elements in the double photograph describe the "resolution" of ADC.

1.3. Adaptive Filter Algorithms

Normally adaptive filter coefficients are randomly introduced or dependant upon accessible signal data and refined at every emphasis of another approaching information signal example. The coefficients are renewed depending on the cost. In 1959, Hoff originally developed adaptive algorithms for the lowest mean square (LMS). This is a stochastic angle algorithm in which the pitch search approach is used to track the base mean square error. This algorithm is quite basic and hence famous. It fulfils the Wiener arrangement in a meaningful way but yet has the languid tempo of confusion. Another problem in the LMS algorithm is that the maladjustment directly matches the progression size used for the weight update. Misadjustment is the limit which gives a proportion of the amount by which the latest MSE estimate falls from the Wiener agreement's basic MSE. The choice of the modest advance size improves the malfunction but has the immediate result of slower installation. The LMS algorithm has a slow union problem. To tackle this problem, an expansion of the LMS algorithm is the standardised LMS (NLMS) algorithm.

Another common adaptive algorithm is the recursive least squares (RLS) algorithm. Midpoints are evaluated using prompt attributes in LMS and NLMS algorithms. Although in many applications this methodology is satisfactory, in others this inclination gauge cannot produce a sufficiently rapid pace of union. The compilation of an adaptive algorithm displays how many cycles the algorithm takes in order to achieve an optimal situation for the least mistakes. Another approach is therefore to take error gauges into consideration which avoid assumptions and may easily be processed from information. The RLS method shows faster assembly rate than stochastic tilt techniques. In any event, this enhancement is achieved to the detriment of an increase of computer complexity. In any case, the mathematical stability is inadequate for poor input conditions. The stability is another problem observed with the adaptive filter algorithm. It measures the system's unwavering quality. If the algorithm is not stable, the ideal arrangement could never be fusioned and the perfect discourse would never be recovered at the ADC's performance. An adaptive filter is used in the system identification to give a direct model to the best fit for an obscure plant. The filter and the plant receive comparable information. The time shifting model is built for a gradually changing plant.

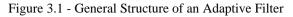
2. Literature Review

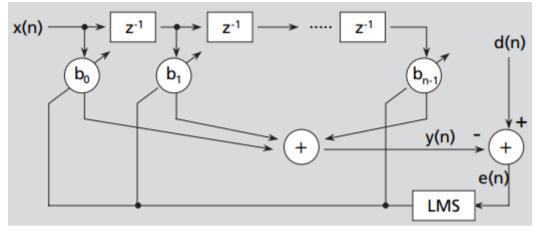
Jun Lu et al (2020): This paper explains about the Variable advance size standardized subband adaptive filtering algorithm for self-obstruction wiping out. The self-impedance is usually formed by the concurrent transmission and collection on a comparable system, which impacts the resulting signal processing negatively. A variable advance size normalised subband adaptive filtering (NSAF) technique is presented to remove the SI in order to take care of this problem. The ideal weight vector of each subband is primarily acquired depending on minimising the medium-square deviation between the ideal weight vector and its assessment, and on shrinking technology the strength of the SI remaining is assessed. To remove the impact of the info noise evaluation inclination on the algorithm, we measure the noise strength of each subband to supplant with every emphasis the noise power of the fixed information. The combination, coherent state performance and computational complexity are broken down to demonstrate the achievability of the suggested approach. The resulting re-enactment shows that the suggested algorithm is better than the SI dropping algorithms. In addition, the signal handled by the suggested method is more accurate than the algorithms for the arrival direction (DOA) assessment.

Rédha Bendoumia (2020): The subject of the two-channel adaptive filtering method is addressed in this review to reduce acoustic sound noise. In noise reduction applications, the late update for the BSS technique is the standardised lowest average square (NLMS) algorithm. This study proposes precisely another two-channel BSS method according to the adaptive filtration algorithm of the structure of the subband. As regards union rate and speech quality, this new execution is specifically proposed in order to identify the question of a proportional forward NLMS algorithm if the acoustic climate is considered to be dispersion or inadequate driving reactions. We contrast its exhibitors and its whole range, proportional and non proportionate forms specifically in four acoustic conditions, which are more dispersive, more dispersionary, and lastly scarce to highlight our suggested Forward NLMS method (SP-FNLMS). This paper presents a new usage of the NLMS filtering adaptive two channels in the subband field (Sub-band Proportionate Forward NLMS algorithm, meant: SP-FNLMS). The proposed SP-FNLMS algorithm depends on the corresponding standardised front size and one adaptive filter in sub-band structures. The subband is a proportionate rendition for improving the assembly speed of offered late algorithms when the acoustic climatic systems are defining dispersive or meagre drive reactions.

3. Proposed Methodology

An adaptive filter is a typical sort of FIR filter. Adaptive filtering is used when a conversation signal should be separated from a rough climate. Accept a speech signal is covered in an excessively noisy atmosphere with several recurrence segments in a comparable data transmission as the speech signal. A model might be an automotive application. An adaptive filtering system uses a noise wiping model to wipe out this noise as much as possible. Two data sources are used for the adaptive filtering mechanism. One piece of information comprises the speech signal contaminated by noise. The following information is an input for the noise reference. The noise reference input contains the noise of the main information (like background noise). The adaptive system filters the noise reference signal first, making it more similar to that of the primary information. The filtered adjustment is then deducted from the input signal. The purpose of this method is to eliminate the noise and to keep the speech signal unbroken. Although the noise may never be completely removed, it is essentially reduced.





The filter for this adaptive algorithm might be any kind, although a FIR filter is well known due to its simplicity and soundness (Figure 3.1). There is a common FIR filter algorithm in this methodology that can use the MAC instructions to accomplish tap operations in a single cycle. The measure of "variation" requires that the FIR filter adjust the characteristics of the ideal reaction. In order to calculate this, the FIR yield is coordinated with the external system reaction. If the limited drive reaction rate co-ordinates the system reaction, the filter is tuned and no more change is necessary. If there are contrasts in the two qualities, then the limiting coefficients of the motivation reaction filter need to be adjusted further. This distinction is referred to as the term mistake. This error term is used to adjust each coefficient appreciation each time the filter is running.

3.1. Subband Adaptive Filters

In the subband adaptive filter, the information signal is decayed by various equal channels and more productive signal processing can be accomplished by utilizing the qualities of subband division. Moreover, the connection of the info signal is decreased by the filter gathering and the subband filter is executed at under testing rate. Hence, the subband adaptive filter can accomplish quick intermingling and lessen computational intricacy. Figure 3.2 shows the conventional SAF structure for a utilization of adaptive system ID. The full band input signal x(n) and wanted reaction signal d(n) are disintegrated into N other worldly groups by utilizing investigation filters Hi (z), i=0,1,... N–1. In the meantime, these subband signals are extricated by utilizing a lower rate and prepared by numerous adaptive sub filters utilizing a similar factor D. Each sub filter which figures its error signal independently is free, and the connection subband error signal is limited by refreshing cycle. At long last, the manufactured filter bank is utilized to insert and recombine all subband error signals to get

the full band error signal e(n). Notice that the variable n is the time record of the full band signal and k is the time file of the removed subband signal.

It can be seen from Figure 3.2

$$d(n) = X^{T}(n)w0 + v(n)$$
 (3.1)

where, w0 denotes the tap weight vector of an unknown system to be estimated. Signals d(n), X(n) and v(n) are decomposed into di(n), Xi(n) and vi(n) through Hi (z), i=0,1,...N-1. Then the subband signals yi (n) and di (n) are decimated at a lower sampling rate to yield signals $Y_{i,D}(k)$ and di,D(k).

The ith subband output signal is expressed as:

$$Y_{i,D}(k) = x_{i}^{T}(k) w(K)$$
 (3.2)

Where $x_i^{T}(k) = [xi(kN), xi(kN-1), xi(kN - L - 1)]^{T}$

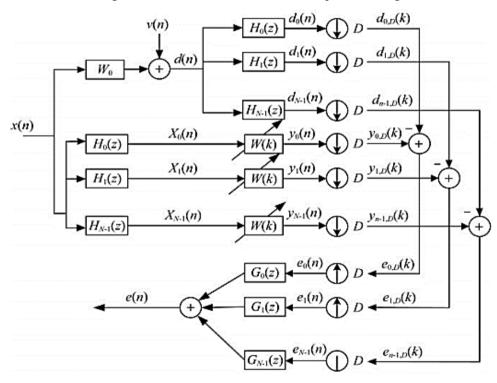


Figure 3.2 - Structure of the Subband Adaptive Filtering

The update equation for the traditional subband adaptive filtering is

$$w(k+1) = w(k) + \mu \sum_{i=0}^{N-1} \frac{x_i(k)}{\|x_i(k)\|^2} e_{(i,D)}(k)$$
(3.3)

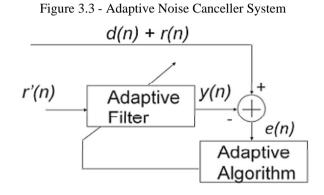
where, μ is fixed step size and the ith subband error is expressed

$$e_{i,D}(k) = d_{i,D}(k) - y_{i,D}(k)$$
 (3.4)

ISSN: 2237-0722 Vol. 11 No. 4 (2021) Received: 24.06.2021 – Accepted: 24.07.2021 4103

3.2. Noise Canceller

The noise cancellers are utilized to kill extreme foundation noise. This setup is applied in cell phones and radio communications, on the grounds that in certain circumstances these gadgets are utilized in high-noise conditions. Figure 3.3 shows an adaptive noise retraction system.

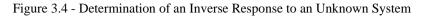


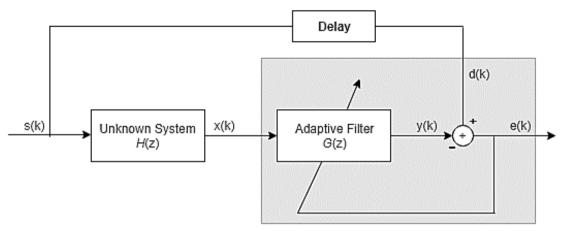
The canceller uses a directional amplifier to measure and gauge the immediate instantaneous amplitude of ambient sound r'(n) and a different receptor is used for the speech signal sullied with noise d(n) + r(n). The adaptive filter prepares the surrounding noise to be equal to the noise which taints the discourse signal, and thereafter is deducted to counteract the noise in the ideal signal. To be sufficiently connected with the surrounding noise sections of the speech signal, the noise cannot be countered if no quick estimation of the defiling signal is not accepted, but it tends to be reduced by the signal measurements and the noise cycle. The adaptive noise canceller system is used in many applications of dynamic noise management, including low-recurring noise in aircraft for comfort in car lodges. The most important aircraft manufacturers are developing similar systems, mostly for smaller propeller-driven planes. In the automobile industry, there are dynamic noise wipe systems that lower the sound outside the vehicle using mouthpieces and speakers.

3.3. Common Applications of Subband Adaptive Filters

3.3.1. Inverse System Identification

If your adaptive filter sets up the unknown system, your filter adapts itself to the opposite of the mysterious system, so e(k) becomes tiny. In order to keep the information synchronised at summing, the interaction requires a postponed position in the ideal signal d(k) as shown in Figure 3.4. The increased delay maintains the mechanism causal.





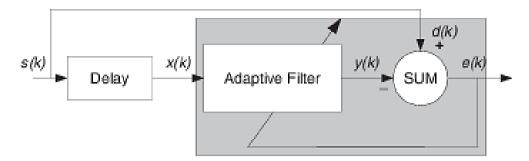
It is this case that the delay symbolises the delay produced by the obscure system. Plain old telephone networks (POTS) use reverse techniques to provide recognisable proof for copper transmission media. When you transfer information or voice via a telephone line, the copper wires function as a filter, with a reaction, moving at high frequencies (or information rates) and with a different irregularity. Add a filter adaptive to a wire reaction, reverse, and build a filter to gradually adjust, which allows the filter to offset movements and oddities by increasing the available recurrent output and the rate of information on the telephone system.

3.3.2 Predicting Future Values of a Periodic Signal

Predicting signals requires you to make certain essential assumptions. Expect the signal to move consistently or gradually over the long term as well as intermittently over the long term. The adaptive filter should anticipate a future estimate of the ideal signal that is based on historical attributes in order to tolerate these presumptions. When s(k) is occasionally used, and the filter is long enough to recall prior qualities, this design can play the forecast by postponing it to the info signal. This structure can be used to remove an infrequent signal from stochastic noise signals.

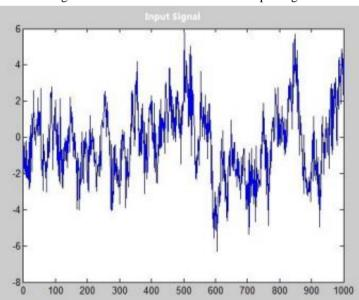
Finally, it should be noted that most interest systems comprise components from more than one of the four adaptive filter structures. It may be necessary to carefully analyse the true construction to find out what the adaptive filter adapts to. Similarly, the analog-to-digital (A-D) and digital-toanalog (D/A) portions do not show up for clarity in Figure 3.5. Since adaptive filters are thought to be digital in nature and a great many problems create simple information, it is probably needed to change the information signals from and to the simple space.





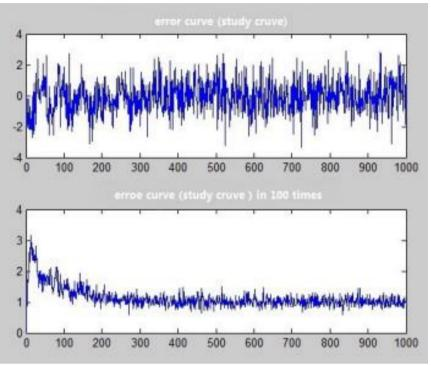
4. Results

The Adaptive filter algorithm and consolidating neural organizations error compensation, viably forestalling the filter dissimilarity, diminish the assessment error, improving assessment exactness. Straight Adaptive Filter presents a nonlinear secret layer, making it both Adaptive Filter and nonlinear processing limit. Adaptive adjustment algorithm has made amazing turn of events, is presently the correspondence of examination in the field of problem areas. In present day correspondence systems, Intersymbol obstruction is a significant factor limiting the correspondence quality. To decrease Intersymbol impedance, the channel should be sufficient pay to lessen the error rate, improve the nature of correspondence. The subband adaptive filter the recreation results can be introduced straightforwardly by utilizing Matlab.

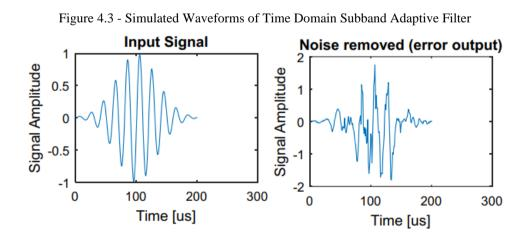








Adaptive filter can naturally acclimate to its own boundaries, when we plan it, we just need a couple or essentially doesn't need any deduced factual information on signal and noise, and along these lines it has an exceptionally wide scope of uses, like adaptive impedance undoing - back wave canceller. Because of the lopsidedness of the blending curl cause current spillage, a piece of the signal energy is reflected back to the signal source. This reflex way delay, create the two sides of phone can hear themselves or each other echo during a delay, hence shaping the echo. To investigate the proposed techniques subjectively, the yield waveforms of the information signal, loud signal, yield signal and noise gauges for LMS adaptive filter in time area is introduced in Figure 4.3.



ISSN: 2237-0722 Vol. 11 No. 4 (2021) Received: 24.06.2021 – Accepted: 24.07.2021

5. Conclusion

Another kind of subband adaptive filter has been portrayed that holds the computational and convergence speed advantages of subband processing, while at the same time disposing of any deferral in the signal way. In this paper, a variable advance size subband adaptive filtering algorithm has been proposed and its exhibition has been profoundly researched with different info signals, for example, noise signal and discourse signal. A further benefit of the defer less arrangement is that there is no associating in the signal way. This outcomes in complete invalidation of subband associating impacts for the shut circle setup. The open-circle rendition, while not totally invulnerable to subband associating, still significantly lessens the impacts from those accomplished traditionally. Subsequently, more productive subband filters could be planned by loosening up the low stopband reaction important to control associating. It is additionally conceivable to understand the defer less subband adaptive filter utilizing twofold sideband subband filters to determine genuine subband signals; this includes various genuine loads that is about double the quantity of complex loads for complex subband signals, yet then just genuine rather than complex increases are required.

References

Lu, J., Zhang, Q., Shi, W., & Zhang, L. (2020). Variable step-size normalized subband adaptive filtering algorithm for self-interference cancellation. *Signal Processing Letters, IEEE, 11*(9), 736–739.

Bendoumia, R. (2020). New sub-band proportionate forward adaptive algorithm for noise reduction in acoustical dispersive-and-sparse environments. *International Conference on Communications and Electrical Engineering (ICCEE)*, 175, 107822.

Ohno, S., & Sakai, H. (1999). On delayless subband adaptive filtering by subband/fullband transforms. *IEEE Signal Processing Letters*, 6(9), 236-239.

Shin, J., Yoo, J., & Park, P. (2018). Adaptive regularisation for normalised subband adaptive filter: mean-square performance analysis approach. *IET Signal Processing*, *12*(9), 1146-1153.

Mayyas, K., & Abu Seba, H.A. (2014). A new variable length NLMS adaptive algorithm. *Digital Signal Processing*, 34, 82-91.

Ciochină, S., Paleologu, C., & Benesty, J. (2016). An optimized NLMS algorithm for system identification. *Signal Processing*, 118, 115-121.

Park, S.Y., & Meher, P.K. (2013). Low-power, high-throughput, and low-area adaptive FIR filter based on distributed arithmetic. *IEEE Transactions on Circuits and Systems II: Express Briefs*, 60(6), 346-350.

White, S.A. (1989). Applications of distributed arithmetic to digital signal processing: A tutorial review. *IEEE Assp Magazine*, 6(3), 4-19.

Lopes, C.G., & Sayed, A.H. (2007). Incremental adaptive strategies over distributed networks. *IEEE Transactions on Signal Processing*, 55(8), 4064-4077.

Mosquera-Sánchez, J.A., Desmet, W., & de Oliveira, L.P. (2017). Multichannel feedforward control schemes with coupling compensation for active sound profiling. *Journal of Sound and Vibration*, *396*, 1-29.