www.revistageintec.net ISSN: 2237-0722



Smart Waste Detection and Segregation

E. Elakkia¹; S. Anita²; J.S. Snegaa³; Shrilekha⁴; Swathi⁵; Yashwanthi⁶; B. Nandini⁷

¹Assistant Professor, Department of EEE, R.M.K. Engineering College, Thiruvallur, India.

²Associate Professor, Department of EEE, R.M.K. Engineering College, Thiruvallur, India.

³Department of EEE, R.M.K. Engineering College, Thiruvallur, India.

⁴Department of EEE, R.M.K. Engineering College, Thiruvallur, India.

⁵Department of EEE, R.M.K. Engineering College, Thiruvallur, India.

⁶Department of EEE, R.M.K. Engineering College, Thiruvallur, India.

⁷Senior Research Engineer M/s Simpson and Co Ltd., Chennai, India.

Abstract

Waste is becoming a potential contributor to environmental pollution. The perk of waste management is significantly increasing with the growing population. This would have never been an issue if we would have segregated the waste at home, in the first place. This ignorance and indifference has led us to 'SMART WASTE SEGREGATION SYSTEM'. The smart waste segregation system is built with an array of sensors. They are inductive proximity, IR and moisture sensors which will segregate the collected wastes into dry and wet waste. In this approach, first waste is sent in the conveyor belt through inductive proximity sensor that detects and segregates metallic waste which can be sent to scrap recasting units. Then the non-metallic waste is sent through IR sensor that separates plastic waste and finally moves through moisture sensor using which wet waste can be collected which are used for making manure or biogas and remaining miscellaneous waste like medical waste can be disposed or incinerated ethically. Waste management is essential to maintain an ecological balance, and this approach can make it time conservative and efficient.

Key-words: Smart Waste Segregation, Inductive Proximity Sensor, IR Sensor, Moisture Sensor, Ecological Balance.

1. Introduction

"CLEANLINESS IS EQUAL TO GODLINESS."

As the world is in a phase of up degree, there is one smelling issue. We need to manage the garbage! In our everyday life, we see photos of trash containers overflowing and all the trash pouring out. This prompts numerous illnesses, as a huge number of bugs and mosquitoes breed on it. Based

3413

ISSN: 2237-0722

Vol. 11 No. 4 (2021)

on estimates, about 0.1 million tonnes of municipal solid waste is produced on a daily basis in India. Dumping all types of garbage into landfills is the major reason for clogged drainage, methane level lighting up and soil and water contamination. It also indirectly influences climate change and in the other hand it affects people living in the locality.

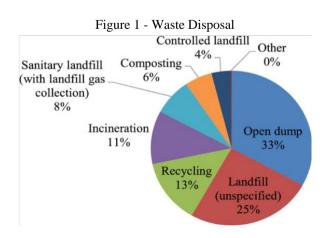
The process of disposal of squanders is an exercise or an activity that needs to be overseen from the start till the end. This incorporates assortment, transportation, treatment and removal of waste along with observation. Squander assortment strategies fluctuate broadly among various nations and districts. Homegrown waste assortment administrations are regularly monitored by government specialists. Curbside assortment is the most widely recognized strategy for removal of waste in many nations, where squander is gathered at regular time spans by specific trucks. Squander gathered is then shipped to a suitable disposal region. These days, urban communities miss out on structuring proper waste assortment services, in the midst of creating economic experience. Waste assortment strategy in such nations is an on-going test because of powerless establishments and fast urbanization.

According to the Ministry of Urban Affairs, 71 parameters of cleanliness are considered, and ranks are provided based on these parameters. The 71 parameters range from garbage collection, open defectaion, streets being free of dumpsters, public toilets and lots more.

In India, Indore is ranked as the cleanest city based on all the parameters discussed above, and Tamil Nadu as a state ranks tenth. In Tamil Nadu as of now, Coimbatore is marked the cleanest city, whereas Chennai ranks 45th on the whole.

On a global scale, Bermuda stands the first and next in line is the United States of America. India stands seventh, and Bangladesh succeeds the list being the least daily waste generating country.

Taking a glimpse on the global status, India might have the highest projected municipal solid waste generation by 2050, though we don't stand first right now.



ISSN: 2237-0722 Vol. 11 No. 4 (2021)

About 33% of the garbage generated is dumped simply into open yards and another 25% is left unspecified. Only about 25% are disposed in the right ethics, which is a very considerate point to look up to for maintaining balance in the ecosystem.

To prevent the garbage dumping in landfills, segregation of waste is the first and most necessary step in waste management and environmental preservation. For our paper, we have observed and analyzed from different reference papers developed by researches in order to make our project most effective and productive.

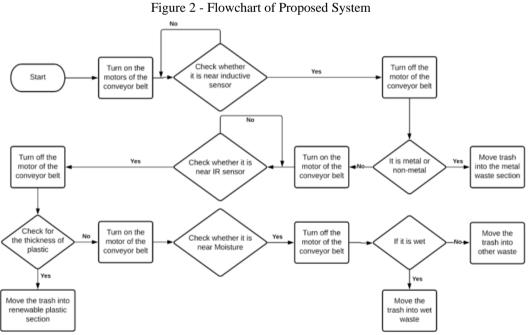
2. Objective

The objective of this project is to be able to segregate the waste and dispose it effectively without much human intervention, and thereby, bringing a balance in the ecosystem.

A. Existing System

Manual waste segregation system is employed in which the employees clear the dumpsters regularly. The collected waste is mostly disposed in garbage fills or dump yards without proper segregation. As of now, there is no systematic approach towards cleaning the waste generated.

B. Proposed System



E O El 1 CD 1C

ISSN: 2237-0722 Vol. 11 No. 4 (2021)

The flow diagram visualizes the smart waste segregation. It is composed of three stages; the

waste is fed into the inlet basket which is sent through the conveyor belt which are lined with an array

of sensors. In the first stage, inductive proximity sensor it helps to extract metal objects that are sent

for either reuse, recycle or recasting units. Then in second stage IR sensor is placed which separates

wet and plastic waste. The plastic waste extracted is sent into recycling units whereas wet waste

moves onto the next stage where moisture sensor, separates all the wet waste which disintegrate

quickly and can be used as manure for crops and plants leaving a few uncategorized waste into trash

which can be disposed or incinerated in a proper manner.

3. Hardware Required

The components used for hardware designing are:

Arduino UNO

Inductive Proximity Sensor

Infrared Sensor

Moisture Sensor

DC Motor

Relay Module

Conveyor Belt

Motor Drive

A. Arduino UNO

Arduino Uno is a truly significant expansion in hardware that comprises of USB interface, 14

3416

advanced I/O pins, 6 simple pins, an Atmega328 microcontroller. It additionally upholds sequential


communication utilizing Tx and Rx pins. Arduino is a microcontroller board, contains on-board

power supply, USB port to speak with PC, and an Atmel microcontroller chip.

ISSN: 2237-0722

Vol. 11 No. 4 (2021)

Figure 3 - Arduino UNO



IOREF: This stick on the Arduino/Genuino board provides the voltage reference using which the microcontroller works. The IOREF pin voltage picks the fitting force source on the yields with 5V or 3.3V.

VIN: It is the input voltage to the Arduino/Genuino board once it begins to employ the external power source (rather than five volts from the USB affiliation or option oversaw power source). The required voltage is given through this pin.

LED: When the 13th pin of the crystal rectifier is triggered it is on, when the pin is low, it's off.

5V: This pin yields a manage 5V from the regulator on the board. The board is given power either from the DC power jack (7 - 20V), the USB connecter (5V), or the VIN stick of the board (7-20V).

B. Inductive Proximity Sensor

An Inductor fosters a magnetic field when a current courses through it, or as an intersperse, current will move through a circuit containing an inductor when the magnetic field through it changes. This impact can be utilized to identify metallic articles that cooperate with the magnetic field. An inductive proximity sensor is a non-contact electronic vicinity sensor. It is utilized for situating and recognizing metallic articles. The detecting scope of an inductive switch is reliant upon the kind of metal that is to be identified.

ISSN: 2237-0722 Vol. 11 No. 4 (2021)

Figure 4 - Inductive Proximity Sensor



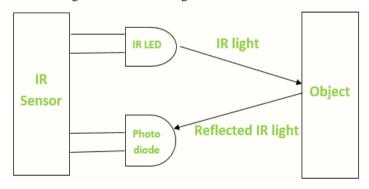
C. Infrared Sensor

IR sensor is an electronic gadget that emanates the light to detect some object of the environmental factors. The emitter is essentially an IR LED (Light Emitting Diode) and the detector is just an IR photodiode. Photodiode is sensitive to IR light that is of a similar frequency which is radiated by the IR LED. At the point when IR light falls on the photodiode, the resistance and the yield voltages will change in relation to the extent of the IR light received. They are otherwise called as opto or photo coupler, as it comprise of both IR LED and IR Photodiode. There are different categories of infrared transmitters ordered on the basis of yield power, reaction time and frequency.

Figure 5 - Infrared Sensor



Figure 5.1 - Block Diagram of Infrared Sensor



ISSN: 2237-0722 Vol. 11 No. 4 (2021)

D. Moisture Sensor

Moisture sensor can gauge the volumetric water content in the soil. The connection between the soil dampness and the callibrated property should be aligned and can fluctuate contingent upon the natural conditions like temperature, soil type, or electrical conductivity. Reflected microwave radiation is influenced by the soil dampness and is utilized to distant detecting in hydrology and farming. This versatile test instrument is for the most part used by gardeners and ranchers.

Figure 6 - Moisture Sensor



E. DC Motor

The DC Motor is an electrical and rotational machine that converts electrical energy into mechanical energy. A DC engine is any of a class of revolving electrical engines that converts direct flow electrical energy into mechanical energy. The most well-known sorts depend on the powers created by magnetic fields. Essentially a wide range of DC engines have some inner mechanical, either electromechanical or electronic; to occasionally adjust the bearing of current in a part of the engine.

Figure 7 - DC Motor



F. Relay Module

A power relay module is an electrical switch that is worked by an electromagnet. The electromagnet is activated by a distinct low power signal from a microcontroller. At the point when initiated, the electromagnet pulls to one or the other side to open (or) close the electrical circuit.

ISSN: 2237-0722 Vol. 11 No. 4 (2021)

D 1 14 06 2021

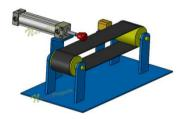
Figure 8 - Relay Module



G. Conveyor Belt

The Conveyor Belt is used to hold and move the waste towards the respective bins. The load baring medium of a conveyor belt system comprises of two or more pulleys, with a closed loop of carrying medium.

Figure 9 - Conveyor Belt



H. Motor Drive

It is a kind of amplifier that integrates and communicates between controller and dc motor. It can convert low current to high current and make it suitable for the motor. They can also provide high motor torque, probably more than rated continuous torque. Here, we have used motor drive to manipulate the direction of the conveyer belt, based on the simulations.

Figure 10 - DC Motor Drive



ISSN: 2237-0722 Vol. 11 No. 4 (2021)

4. Software Required

The primary step is to download the latest version of Arduino and arduino-1.0.5-window. The Arduino is connected to the system with the USB cable and this process does not require any battery. The Arduino development environment is interfaced and any program burned into it will run. Going through these steps to where we saw the LED of pin 13 blinking. This is a depiction of the successful installation of all softwares and drivers. From here, we have the liberty to start exploring with our own programs.

sketch dec23a | Arduino 1.0.5 Edit Sketch Tools Help sketch_dec23a include<Servo.h> int flexSensorPin - A0; Servo servo: void setup() Serial.begin(9600); servo, attach(12); pinHode(flexSensorPin, INPUT); int pose0; woid loop () int x1-analogRead(flexSensorPin); int convert= map (x1,590,700,180,0); Serial.println(convert); int sl- servo. read(); Artuine Une on COM1

Figure 11 - Software Download

5. Methodology and Implementation

The Arduino UNO pins are connected to inductive proximity sensor, IR sensor, moisture sensor and interfaced such that the waste is segregated into dry and wet waste.

ISSN: 2237-0722 Vol. 11 No. 4 (2021)

Figure 12 - Block Diagram Motor Metallic Renewable Wet Waste Plastic Waste Other Conveyor Belt Wastes IR sensor Moisture sensor Inductive Proximity sensor Relay module Arduino UNO

A. Interfacing System with Arduino UNO (IDE)

The Arduino works based on a simplified rendition of the C programming language, with certain augmentations for retrieving the hardware. All Arduino guidelines are one lined. The board can hold a program consisting of large number of lines, and has a space for around 1,000 two-byte factors. The Arduino executes programs at the rate of 300,000 source code lines for each sec. The projects is created in ADE (Arduino Development Environment) and afterwards downloaded to the Arduino board. Code should be entered in the appropriate language structure which means utilizing legitimate order names and a substantial punctuation for each code line. The compiler will catch and banner syntax error. In some cases, the error message can be secretive, and you need to do a touch of chasing the light, having said that the real mistake happened before what was hailed. Style alludes to our own specific style for making code and incorporates designs, utilizing case, utilizing headers, and utilization of comments.

ISSN: 2237-0722 Vol. 11 No. 4 (2021)

Figure 13(a) - Code Snippet

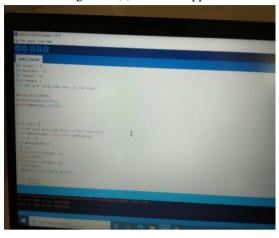
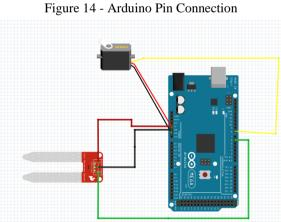


Figure 13(b) - Code Snippet



B. Hardware Implementation



Arduino pins are connected and simulated. The waste is fed through conveyer belt and direction is controlled by motor and the motor drive. On metal detection message is displayed on the monitor, who says it's a metal waste, and then the waste is chucked out, and remaining waste is sent through the IR sensor, where plastic waste is rejected and the motion of conveyer belt is controlled by

ISSN: 2237-0722 Vol. 11 No. 4 (2021)

motor drive. Finally it is sent through moisture sensor, where even the amount of moisture is sensed and fed and displayed on the monitor the waste detected is pushed to the respective bins and hence segregated.

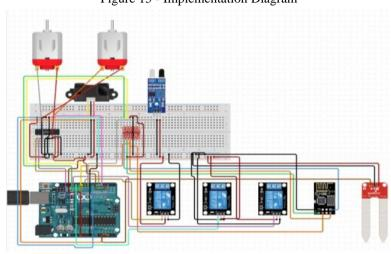
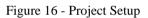


Figure 15 - Implementation Diagram







Figure 17 - Project Setup



ISSN: 2237-0722 Vol. 11 No. 4 (2021)

6. Conclusion

Implementation of this framework at a limited scale like social orders, instructive foundations, and so forth can lessen the weight on the neighbourhood authorities. The automated waste segregator is a development to building a productive and monetary waste assortment framework with barely any human intervention and thereby deflating the risk of human existence. Isolation of squanders at a homegrown level can potentially be fast and deliberate. While carrying out our framework we ran over numerous issues like the detecting scope of inductive proximity sensor, the precision of the moisture sensor, changing the scope of Infrared sensors and lots more, however utilizing a few amendments we attempted to make the framework as solid as conceivable, yet not totally faultless. This sort of item can be utilized in housing societies, workplaces, and in many other organizational setups. Since it is financially savvy, it can very well be executed for an enormous scope, also for certain alterations. Utilizing a mechanical arm alongside a transport line will make this cycle much more advantageous. Likewise, further more sensors can be added to isolate bio-degradable and non-bio-degradable waste, plastics, recyclable waste, e-waste, and clinical waste.

On the other hand another action that can be accomplished is to refuse what is not necessary, reduce your necessities, reuse all the stuff, recycle if possible at rot the rest. Everybody should take initiative to reduce daily waste to an optimal level.

The work described in this paper is a great step towards contributing to the Swachh Bharat implementation in India.

It enhances on the feasibility of the model to implement in the mass production pertaining to the simplicity in design of the model and low cost production.

The smart waste segregation improves the garbage collection system implemented across the country with less human intervention.

References

Andrea Zanella, Nicola But, Angelo Castellani, Lorenzo Vangelista, Michele Zorzi, "Internet of Things for Smart Cities", *IEEE Internet of Things Journal*, 1(1), Feb. 2014.

K. Ashton, "That "internet of things" thing," RFiD Journal, 22, 97–114, 2009.

S.D.T. Kelly, N.K. Suryadevara, and S.C. Mukhopadhyay, "Towards the implementation of IoT for environmental condition monitoring in homes," *IEEE Sensors Journal*, 13(10), 3846–3853, 2013.

K. Gama, L. Touseau, and D. Donsez, "Combining heterogeneous service technologies for building an internet of things.

ISSN: 2237-0722 Vol. 11 No. 4 (2021)

D 1 1406 2021)

- L. Foschini, T. Taleb, A. Corradi, and D. Bottazzi, "M2M-based metropolitan platform for IMS-enabled roadmanagement in IoT," *IEEE Communications Magazine*, 49(11), 50–57, 2011.
- S. Tozlu, M. Senel, W. Mao, and A. Keshavarzian, "Wi-Fi enabled sensors for internet of things: a practical approach," *IEEE Communications Magazine*, 50(6), 134–143, 2012.
- X. Li, R. Lu, X. Liang, X. Shen, J. Chen, and X. Lin, "Smart community: an internet of things application," *IEEE Communications Magazine*, 49(11), 68–75, 2011.
- P. Sukholthaman, K. Shirahada, *Proceedings of PICMET '19 Conference: Portland International Center for Management of Engineering and Technology; Infrastructure and Service Integration.*

2017 5th International Conference on Instrumentation, Control, and Automation (ICA) Yogyakarta, Indonesia, August 9-11, 2017.

Dr.N. Sathish Kumar, B.Vijayalakshmi, R. Jenifer Prarthana, A .Shankar, IOT Based Smart Garbage alert system using Arduino UNO Date and journal: 2016 IEEE Region 10 Conference (TENCON)

Krishna Nirde, Prashant S. Mulay, Uttam M.Chaskar, Solid waste management based upon IoT or Smart city Date and Journal: ICICCS 2017

Nirmala Y Bariker, Jason Vinod D'souza, Smart Waste Management System Date, 2015, ICCES.

Yusuf, Smart bin using Arduino and other sensors Date and journal: 2013 by FCIS.

Swati Sharma and Sarabjeet Singh, *Smart Dust bin Management System Date and journal:* May 2018 (IJESRT) Author:

Amrutha Chandramohan, Joyal Mendonca, Nikhil Ravi Shankar, Nikhil U Baheti, Nitin Kumar Krishnan Suma MS, *Automated Waste Segregator*, 4-5 April 2014.

J.S. Bajaj, Urban Solid Waste Management in India, *Planning Commission Government of India*, New Delhi, 1995.

Rashmi M. Kittali and Ashok Sutagundar, *Automation of Waste Segregation System using PLC*, 29 October 2016.

ISSN: 2237-0722 Vol. 11 No. 4 (2021)